

# **AAC 100 SERIES**

The AAC 100 series is a continuation of the long-term collaboration between HAY and designer Hee Welling. Whilst retaining the fundamental idea shared by the AAC family, the 100 series is actually very different to its predecessors.

AAC 100 was developed to accommodate the changing landscape of our work environment and to meet a growing need for greater comfort in the workspace, where there has been a visible shift from traditional desk seating to more welcoming and flexible seating solutions. Inspired by the ample, sculpted curves of the About a Lounge, the AAC 100 series features a high backrest and generous seat that combines inviting aesthetics with a high level of comfort.

The AAC 100 series comprises variants with different quilting types, upholstery options, and interchangeable base types, making it a versatile and functional collection suited to a wide variety of domestic, office, and public settings.



# **HEE WELLING**

Hee Welling is a Danish furniture designer who founded his own studio in Copenhagen in 2003. Welling has received a number of design awards, including the Bo Bedre Award (Denmark), Good Design Award (USA) and has been nominated as the Danish designer of the year in both 2013 and 2014. Welling is the son of a cabinetmaker, and his fascination with production techniques, materials and machinery was fired as a child. He went on to study at The University of Art and Design in Helsinki, and received his master's degree in furniture design from The Royal Danish Academy of Fine Arts (where he is also now a design tutor). His design ethos is centred around the idea of creating technically accomplished products that can reach a wide audience. His work is characterised by a great sense of proportion and quietly elegant looks. For HAY, Welling has designed the About A Collection and the Hee Chair, Lounge Chair and Bar Stool.



















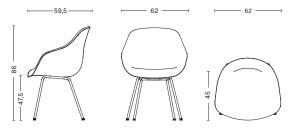












W62 x D59,5 x H86 cm Seat height 47,5 cm, Seat depth 45 cm

### MATERIALS

SHELL / 10 mm injection moulded polypropylene with 10% glass fibre. Full upholstered FOAM / 20-50 mm moulded polyurethane foam

BASE / 4 legged base in Ø18 mm bent steel tube

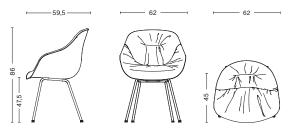
With plastic trumpet gliders / felt trumpet gliders optional

TEST / ANSI Bifma X5.1 UK

### BASE



### **FABRICS**



 $W62 \times D59,5 \times H86 \text{ cm}$  Seat height 47,5 cm, Seat depth 45 cm

### **MATERIALS**

SHELL / 10 mm injection moulded polypropylene with 10% glass fibre. Full upholstered

FOAM / 15 mm cut foam, 15 mm super soft cut foam and 40 mm wadding

BASE / 4 legged base in Ø18 mm bent steel tube

With plastic trumpet gliders / felt trumpet gliders optional

TEST / ANSI Bifma X5.1 UK

### BASE

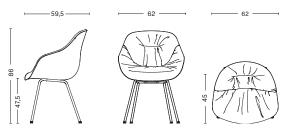


### **FABRICS**



# AAC 127 Soft Duo, front Olavi by HAY 16, back Black Silk SIL0842, black base AAC 127 Soft Duo, front Remix 373, back Dark Brown Silk SIL0329, black base

### **DIMENSIONS**



 $\label{eq:w62 x D59,5 x H86 cm}$  Seat height 47,5 cm, Seat depth 45 cm

### MATERIALS

SHELL / 10 mm injection moulded polypropylene with 10% glass fibre. Full upholstered

FOAM / 15 mm cut foam, 15 mm super soft cut foam and 40 mm wadding

BASE / 4 legged base in Ø18 mm bent steel tube

With plastic trumpet gliders / felt trumpet gliders optional

TEST / ANSI Bifma X5.1 UK

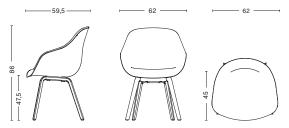
### BASE



### **DUO COMBINATIONS**







W62 x D59,5 x H86 cm Seat height 47,5 cm, Seat depth 45 cm

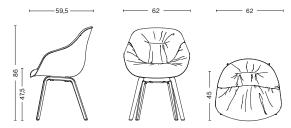
### MATERIALS

SHELL / 10 mm injection moulded polypropylene with 10% glass fibre. Full upholstered
FOAM / 20-50 mm moulded polyurethane foam
BASE / Moulded plywood
With standard gliders / felt gliders optional
TEST / EN16139\_L2 UK

### BASE



### **FABRICS**



W62 x D59,5 x H86 cm Seat height 47,5 cm, Seat depth 45 cm

### **MATERIALS**

SHELL / 10 mm injection moulded polypropylene with 10% glass fibre. Full upholstered

FOAM / 15 mm cut foam, 15 mm super soft cut foam and 40 mm wadding

BASE / Moulded plywood

With standard gliders / felt gliders optional

TEST / EN16139\_L2 UK

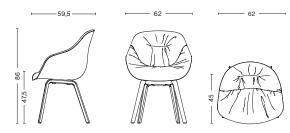
### BASE



### **FABRICS**







 $W62 \times D59,5 \times H86 \text{ cm}$  Seat height 47,5 cm, Seat depth 45 cm

### MATERIALS

SHELL / 10 mm injection moulded polypropylene with 10% glass fibre. Full upholstered FOAM / 15 mm cut foam, 15 mm super soft cut foam and 40 mm wadding

BASE / Moulded plywood
With standard gliders / felt gliders optional
TEST / EN16139\_L2 UK

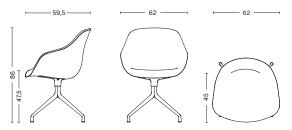
### BASE



### **DUO COMBINATIONS**







W62 x D59,5 x H86 cm Seat height 47,5 cm, Seat depth 45 cm

### MATERIALS

SHELL / 10 mm injection moulded polypropylene with 10% glass fibre. Full upholstered FOAM / 20-50 mm moulded polyurethane foam

BASE / 4 star swivel base in cast aluminium With standard gliders / felt gliders optional TEST / EN16139\_L2 UK

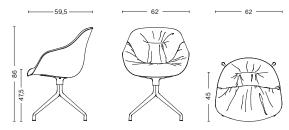
### BASE



BLACK POWDER COATED ALUMINIUM

POLISHED ALUMINIUM

### **FABRICS**



 $\label{eq:w62 x D59,5 x H86 cm}$  Seat height 47,5 cm, Seat depth 45 cm

### MATERIALS

SHELL / 10 mm injection moulded polypropylene with 10% glass fibre. Full upholstered FOAM / 15 mm cut foam, 15 mm super soft cut foam and 40 mm wadding

BASE / 4 star swivel base in cast aluminium. With standard gliders / felt gliders optional TEST / EN16139\_L2 UK

### BASE





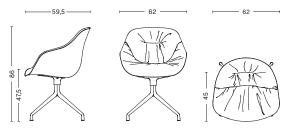
BLACK POWDER COATED ALUMINIUM

POLISHED ALUMINIUM

## **FABRICS**







W62 x D59,5 x H86 cm Seat height 47,5 cm, Seat depth 45 cm

### MATERIALS

SHELL / 10 mm injection moulded polypropylene with 10% glass fibre. Full upholstered FOAM / 15 mm cut foam, 15 mm super soft cut foam and 40 mm wadding

> BASE / 4 star swivel base in cast aluminium With standard gliders / felt gliders optional TEST / EN16139\_L2 UK

### BASE

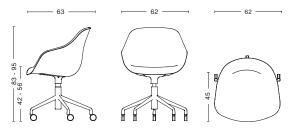


COATED ALUMINIUM

ALUMINIUM

### **DUO COMBINATIONS**





W62 x D63 x H83-95 cm Seat height 42-56 cm, Seat depth 45 cm

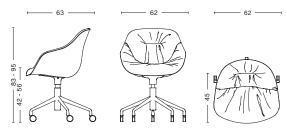
### MATERIALS

SHELL / 10 mm injection moulded polypropylene with 10% glass fibre. Full upholstered FOAM / 20-50 mm moulded polyurethane foam BASE / 5 star swivel base in cast aluminium with soft wheels and gaslift

### BASE



### **FABRICS**



W62 x D63 x H83-95 cm Seat height 42-56 cm, Seat depth 45 cm

### **MATERIALS**

SHELL / 10 mm injection moulded polypropylene with 10% glass fibre. Full upholstered FOAM / 15 mm cut foam, 15 mm super soft cut foam and 40 mm wadding BASE / 5 star swivel base in cast aluminium with soft wheels and gaslift

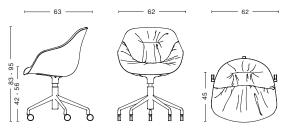
### BASE



### **FABRICS**







W62 x D63 x H83-95 cm Seat height 42-56 cm, Seat depth 45 cm

### **MATERIALS**

SHELL / 10 mm injection moulded polypropylene with 10% glass fibre. Full upholstered FOAM / 15 mm cut foam, 15 mm super soft cut foam and 40 mm wadding BASE / 5 star swivel base in cast aluminium with soft wheels and gaslift

### BASE



DUO COMBINATIONS

# FRONT / BACK Olavi by HAY Steelcut Trio Divina Melange Mode Mode Remix 213 120 008 014 233 Hallingdal DOT 1682 02 Remix Steelcut Trio 116 133 152 Bianco/Nero 852 195 Mode DOT 1682 03 Olavi by HAY Lola Fairway Dark blue SILK BLACK 005 Antracite Navy 308-288 SIL0842

Flamiber

Petrol blue J4

SILK BLACK

SIL0842

Olavi by HAY

SILK BLACK

SIL0842

Hallingdal

166

SILK BLACK

SIL0842

### FRONT / BACK



55

SILK cognac

SIL0250

SILK Dark Brown

SIL0329

Bolgheri

LGG60

Remix

373

### FRONT / BACK FRONT / BACK Olavi by HAY FR Steelcut Trio Divina Melange Mode FR Mode FR Mode FR SILK cognac Remix Steelcut Trio SILK cognac 213 120 008 014 233 021 SIL0250 446 SIL0250 Hallingdal DOT 1682 02 Remix Steelcut Trio Remix SILK cognac Mode FR SILK Grey 116 133 152 Bianco/Nero 852 195 433 SIL0250 800 SIL0855 Mode FR DOT 1682 03 Olavi by HAY FR ice Fairway FR Steelcut Trio SILK Chestnut Bolgheri SILK nougat 005 Antracite marine 24 Dark blue 308-SIL0842 226 SIL0229 LGG60 SIL0258 288

Hallingdal

166

SILK BLACK

SIL0842

Olavi by HAY FR SILK BLACK

SIL0842

57

Please use below link to download packshots, lifestyle photos and other sales material of the AAC 100 series

# Image Bank

Please use below link for order placement and further information

HAYb2b.com



